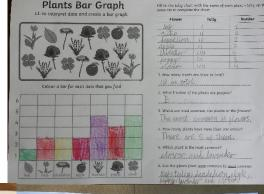


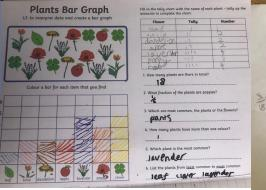
Year 2 has been like a garden centre this week.
We have been learning about what plants need to grow, and planting our own seeds to investigate this.




We have been busy interpreting data this week. We have been creating tallies, bar graphs and pictograms. Here is some data about plants.

Year 2 - Day 35, 36 and 37

Monday 1.6, Tuesday 2.6 and Wednesday 3.6





Plants Bar Graph

Lit to Interpret data and create a bur grouth

All the stay care with the control or each plant. Italy as the seconds to complien the discs.

The property of the second to complien the discs.

The property of the second to complien the discs.

The property of the second to complient the discs.

The property of the second to complient the discs.

The property of the second to complient the property of the second to complient the discs.

The property of the second to complient the second t